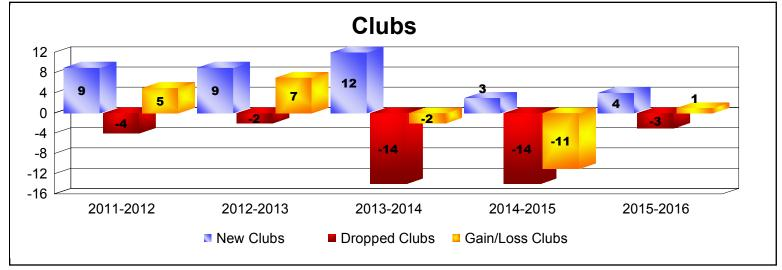
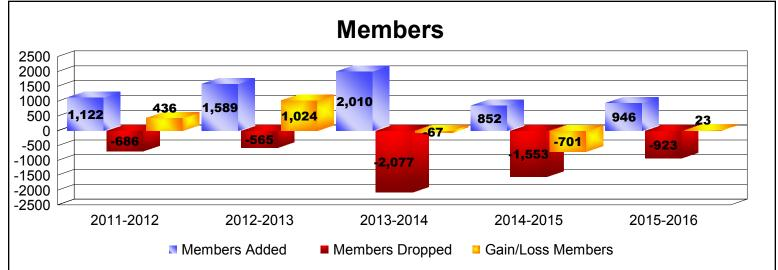
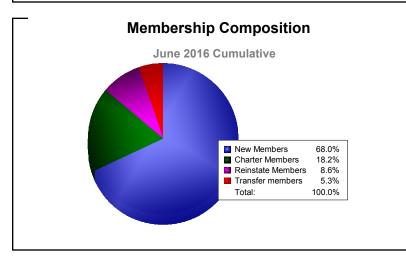
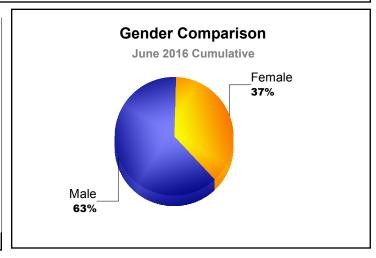
District 323D2 As of June 2016 Cumulative

Year	New Clubs	Dropped Clubs	Gain/ Loss Clubs	New Members	Charter Members	Reinstate Members	Transfer Members	Total Member Added	Total Members Dropped	Gain/ Loss Members
2011-2012	9	-4	5	710	349	59	4	1122	-686	436
2012-2013	9	-2	7	1310	217	55	7	1589	-565	1024
2013-2014	12	-14	-2	1519	355	127	9	2010	-2077	-67
2014-2015	3	-14	-11	628	137	84	3	852	-1553	-701
2015-2016	4	-3	1	643	172	81	50	946	-923	23
Average	7	-7	0	962	246	81	15	1304	-1161	143









MBR0065 Page 1 of 1 9/15/2016 10:43:33AM